

PROJECT NAME:

PROJECT TYPE:

TRADITIONAL STYLED BASE

500 Series

Base

One piece corrosion resistant, durable cast aluminum construction. Minimum .225 wall thickness. Base consists of a smooth, stepped bottom section with decorative Rosette and contoured flush Hand Hole. Top section consists of decorative fluted section with evenly spaced, highly detailed raised vertical flutes. Hand Hole cover supplied with tamper resistant hardware. grounding Lug provided inside Base opposite Hand Hole.

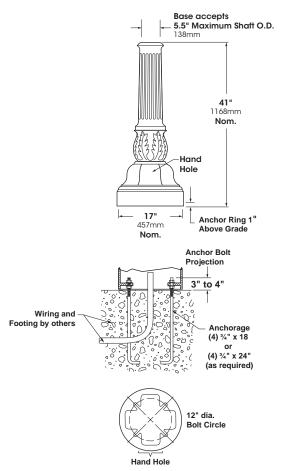
Anchorage

A 3/4" cast aluminum anchor ring is welded 1" above bottom of base to accept (4) fully galvanized anchor bolts. Each bolt supplied with two nuts and two washers. Anchorage is fastened through hand hole.

Finish

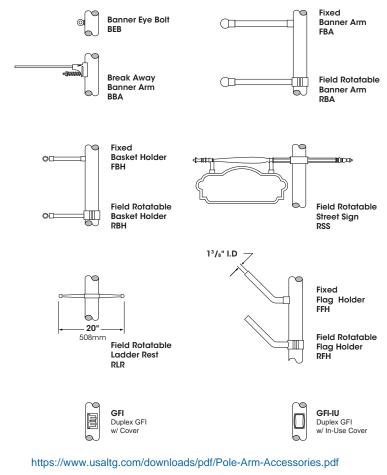
Electrostatically applied TGIC Polyester Powder Coat on substrate prepared with 20 PSI power wash at 140°F. Four step media blast and iron phosphate pretreatment for protection and paint adhesion. 400°F bake for maximum hardness and durability.

ANCHORAGE DATA





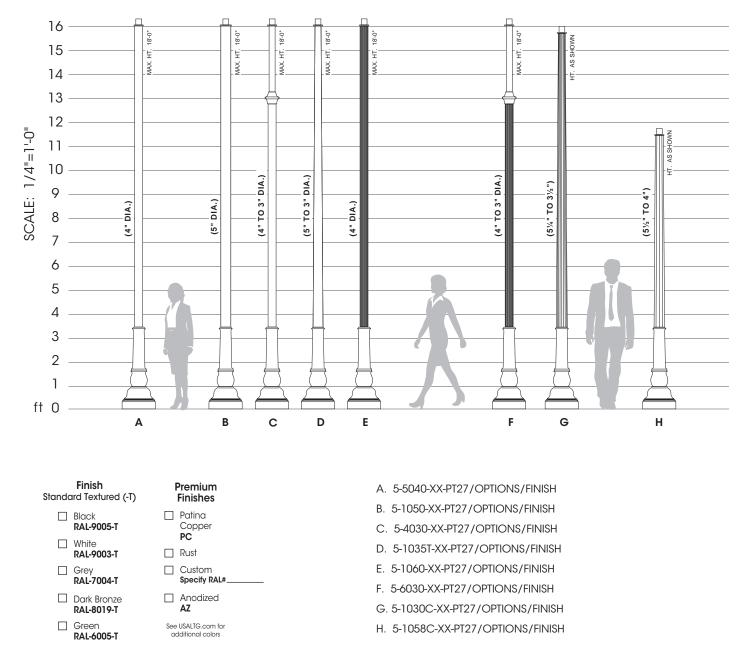
OPTIONS







SAMPLE ASSEMBLIES



Note: XX represents height, example 10 foot and 6 inches will be written as 10'-6": 5-1040-10'-6"-PT27/OPTIONS/FINISH.

Sample Assemblies show a small offering of the Sun Valley Line of Poles & Shafts. Please visit usaltg.com for the full product offering.