PROJECT TYPE:

50 SERIES-LED

SPECIFICATIONS

HOUSING

Surface mount and recess mount housings are one-piece heavy wall cast aluminum (A356 alloy; <0.2% copper) construction, pretreated and powder coated. Recessed housings have 3/4" N.P.S.M. conduit entries on the bottom.

DOOR FRAME

Corrosion resistant, precise cast aluminum, low copper (A360 alloy, <0.6% copper) construction. An opal tempered glass lens evenly distributes illumination and eliminates lamp/LED image. Door frame fastens to housing with captive, stainless steel socket head screws.

LED EMITTERS

High Output LED's are driven at 350mA for nominal 1 Watt output each. LED's are available in standard Neutral White (4000K), or optional Cool White (5000K) or Warm White (3000K). Consult Factory for other LED options.

LED DRIVER

Constant current LED drivers are UL and cUL recognized mounted on a single plate and factory prewired with quick-disconnect plugs. Drivers are electronic and have a power factor of >.90 and a minimum operating temperature of -40°F. Drivers accept an input of 120-277V, 50/60Hz. (Consult factory for dimming applications.)

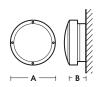
FINISH

Polyester powder coat incorporates four step iron phosphate process to pretreat metal surface for maximum adhesion. Top coat is baked at 400°F for maximum hardness and exterior durability.



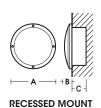
50 SERIES


PATENT PENDING



10.875" (276mm)	5.5" (140mm)	8LED Max.
14" (356mm)	6.125" (156mm)	12LED Max
	10.875" (276mm) 14" (356mm)	10.875" 5.5" (140mm) 14" 6.125" (156mm)

SURFACE MOUNT











S P E C I F I C A T I O N S

OPTICAL CONFIGURATIONS

5062-LED Available in 8 LED Max.



11" Dia.



5062 LED Module

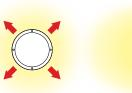


50 SERIES Surface Mount

5061-LED Available in 12 LED Max.



5061 LED Module



14" Dia.

5092-LED Available in 8 LED Max.



11" Dia.



5092 LED Module



50 SERIESRecessed Mount

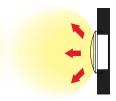
5091-LED Available in 12 LED Max.



5091 LED Module



14" Dia.



EXAMPLE: 5061/12LED-NW/120/RAL-9005

SPEC/OI	RDERING	INFORM	1 A T I O N
MODEL / MOUNTING	# of LED's COLOR VOLTAGE TEMP - CCT	FINISH	OPTIONS
MODEL / MOUNTING	LED	FINISH	OPTIONS
	NO. LEDs COLOR VOLTAGE TEMP - CCT	STANDARD TEXTURED FINISH	
☐ 5061 Surface 14" Dia.	□ 12LED □ NW (4000K)* □ 120 (14 Watts) *STANDARD □ 208	☐ BLACKRAL-9005-T	☐ 10KV SURGE PROTECTOR 10SP
□ 5091 Recessed 14" Dia.	□ CW (5000K) □ 240 □ WW (3000K) □ 277	☐ WHITERAL-9003-T	☐ 20KV SURGE PROTECTOR (277V & 480V Only) 20SP
	OTHER LED COLORS 3471	☐ GREY	(277V & 460V Offly) 203F
□ 5062 Surface 11" Dia.	8LED AVAILABLE (10 Watts) CONSULT FACTORY	☐ DARK BRONZE RAL-8019-T	☐ SINGLE FUSED (120V., 277V) SF
☐ 5092 Recessed 11" Dia.	1 - AVAILABLE IN MODELS 5061 AND 5091	☐ GREENRAL-6005-T	☐ DOUBLE FUSE (208V., 240V) DF
		FOR SMOOTH FINISH REMOVE SUFFIX 'T' (EXAMPLE: RAL-9005)	
		CONSULT FACTORY FOR CUSTOM COLORS	