PROJECT NAME:

PROJECT TYPE:

B2100 SERIES-LED

SPECIFICATIONS

HOUSING and RISER

Durable, corrosion resistant cast aluminum (A356 alloy; < 0.2% Cu) base, unlit riser and top cap, minimum .250" wall thickness. Lit riser is extruded, minimum .188" wall thickness. All visible welds are blended, all exposed hardware is stainless steel.

LED POWER ARRAY

Three-dimensional array consisting of 6 individual LED tubes fastened to a retaining plate equally spaced to provide 360° of even illumination output. Each LED tube consists of a circuit board populated with a multiple of LED's which is fastened to a radial aluminum heat sink. A white polycarbonate lens and end caps protect each LED tube's internal components and provides diffusion to prevent shadowing and striations.

OPAL LENS (WA)

Opal acrylic lens is located at the recess of the vertical flutes, protects the LED Module and provides uniform, diffuse illumination.

LED DRIVER

UL and cUL recognized High Power Factor, Constant Current LED drivers operate on input voltages from 120-277VAC, 50/60hz and is mechanically fastened to a retaining bracket. 347V and 480V options may utilize a step down transformer to the LED driver. Driver. Main power quick disconnect provided. Driver has a minimum 4KV of internal surge protection. Consult factory for other voltages. Dimming and High-Low Driver options available. 10KV & 20KV Surge Protector optional.

LED EMITTERS

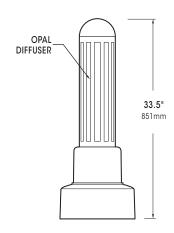
High Output LED's are driven at 350mA for nominal 1 Watt output each. 70CRI Minimum. LED's are available in standard Neutral White (4000K), or optional Cool White (5000K) or Warm White (3000K). Consult Factory for other LED options.

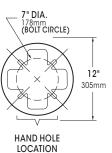
FINISH

Electrostatically applied TGIC Polyester Powder Coat on substrate prepared with 20 PSI power wash at 140°F. Four step media blast and iron phosphate pretreatment for protection and paint adhesion. 400°F bake for maximum hardness and durability.



PATENT PENDING









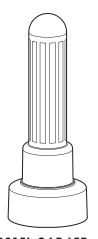
2018241

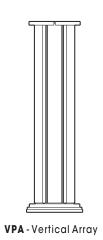


B2100 SERIES-LED

GROUND MOUNTING 7* DIA.BOLT CIRCLE 12" 305mm 305mm 851mm ANCHOR BOLT(4) 3/4" X 18" WIRING AND FOOTING BY OTHERS *When mounting in soil, anchor bolt fasteners and other hardware must be protected from soil by grouting.

LED MODULE





B21EL-CAP-LEDVERTICAL POWER ARRAY™
Available in:
36 LED & 24 LED

Spec/Order Example: B21EL-CAP-VPA-SYM/24LED208/RAL-9003-S

LIGH	TED SP	E C / (ORDER	ING	INFOR	MATION
MODEL	OPTICS	# of LED's	COLOR TEMP - CCT	VOLTAGE	FINISH	OPTIONS
MODEL	OPTICS		LED		FINISH	OPTIONS
LIGHTED	VERTICAL POWER ARRAY OPAL ACRYLIC LENS	# of LEDs	COLOR TEMP - CCT	VOLTAGE	STANDARD TEXTURED FINISH	
□ B21EL-CAP	VERTICAL ARRAYVPA-SYM	□ 36LED	□ NW (4000K) Standard □ CW (5000K) □ WW (3000K) OTHER LED COLORS AVAILABLE CONSULT FACTORY	☐ 120 ☐ 208 ☐ 240 ☐ 277 ☐ 347 ☐ 480	BLACK RAL-9005-T WHITE RAL-9003-T GREY RAL-7004-T DARK BRONZE RAL-8019-T GREEN RAL-6005-T FOR SMOOTH FINISH REPLACE SUFFIX "T" WITH SUFFIX "S" (EXAMPLE: RAL-9500-S) SEE USALTG.COM FOR ADDITIONAL COLORS	INTERNAL HOUSE SIDE SHIELD 90°



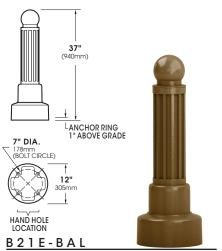
B2100 SERIES-LED


HOUSING and RISER

Durable, corrosion resistant cast aluminum (A356 alloy;< 0.2% Cu) base, riser and top cap, minimum .250" wall thickness. All visible welds are blended, all exposed hardware is stainless steel.

FINISH

Electrostatically applied Polyester Powder Coat on substrate prepared with 20 PSI power wash at 140°F. Four step media blast and iron pretreatment phosphate protection and paint adhesion. 400°F bake for maximum hardness and durability.







ACCESSORIES

Mailboxes may be

mounted post top

or side mount.

resistant, cast

copper) and

Mailboxes are of

durable, corrosion

aluminum (A356 alloy;<.02%

painted to match

Specify Duplex or GFCI receptacle to mount in the outlet provision. Standard cover



MAIL

MBS

MAII BOX

SINGLE

MAIL

MBD

MAILBOX

DOUBLE

Eyebolts for barrier chain or cord. Specify eyebolt(s) height and location.

supplied.nd location.











Unlit Example: B21E-BAL/RAL-9005-S

D RMAT MODEL FINISH **ACCESSORIES FINISH MODEL ACCESSORIES UN-LIGHTED** STANDARD TEXTURED FINISH ☐ BLACK RAL-9005-T B21E-BAL ☐ MAILBOX - SINGLE MBS ☐ WHITE RAL-9003-T ☐ B21C-CAP ☐ MAILBOX-DOUBLE MBD ☐ DUPLEX RECEPTACLE **DUP** ☐ GREY RAL-7004-T B21C-BAL ☐ GROUND FAULT ☐ DARK BRONZE RAL-8019-T RECEPTACLE GFI TO CONFIGURE, SHOW MODEL, FINISH AND ANY PERTINENT ACCESSORIES ☐ BALL CAP......BAL ☐ GREEN RAL-6005-T **BOLLARD EYE BOLT** FOR SMOOTH FINISH REPLACE SUFFIX "T" WITH SUFFIX "S" ☐ SINGLE BEB (EXAMPLE: RAL-9500-S) ☐ DOUBLE BEB/2-180 SEE USALTG.COM FOR ADDITIONAL COLORS

