B3100 SERIES-LED

FICATIONS S Ρ E С

HOUSING and RISER

Durable, corrosion resistant cast aluminum (A356 alloy; < 0.2% Cu) base, unlit riser and top cap, minimum .250" wall thickness. Lit riser is extruded, minimum .188" wall thickness. All visible welds are blended, all exposed hardware is stainless steel.

LED POWER ARRAY

Three-dimensional array consisting of 6 individual LED tubes fastened to a retaining plate equally spaced to provide 360° of even illumination output. Each LED tube consists of a circuit board populated with a multiple of LED's which is fastened to a radial aluminum heat sink. A white polycarbonate lens and end caps protect each LED tube's internal components and provides diffusion to prevent shadowing and striations.

OPAL LENS (WA)

Opal acrylic lens is located at the recess of the vertical flutes, protects the LED Module and provides uniform, diffuse illumination.

LED DRIVER

UL and cUL recognized High Power Factor, Constant Current LED drivers operate on input voltages from 120-277VAC, 50/60hz and is mechanically fastened to a retaining bracket. 347V and 480V options may utilize a step down transformer to the LED driver. Main power quick disconnect provided. Driver has a minimum 4KV of internal surge protection. Consult factory for other voltages. Dimming and High-Low Driver options available. 10KV & 20KV Surge Protector optional.

LED EMITTERS

High Output LED's are driven at 350mA for nominal 1 Watt output each. 70CRI Minimum. LED's are available in standard Neutral White (4000K), or optional Cool White (5000K) or Warm White (3000K). Consult Factory for other LED options.

FINISH

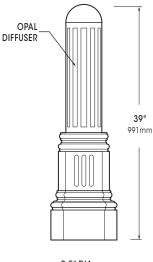
Electrostatically applied TGIC Polyester Powder Coat on substrate prepared with 20 PSI power wash at 140°F. Four step media blast and iron phosphate pretreatment for protection and paint adhesion. 400°F bake for maximum hardness and durability.

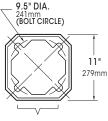
PROJECT NAME:

PROJECT TYPE:



B31EL-CAP







2018241

SUN VALLEY

LIGHTING



enue O, Palmdale, CA 935 560 West A Phone (661) 233-2000 Fax (661) 233-2001 www.usaltg.com




c(UL)us

B3100 SERIES-LED

S P E C I F I C GROUND MOUNTING				A T I O N S LED MODULE		
9.5" DIA BOLT CIRCLE			39" 991mm Ve 1a Nove AdDe	VERTI Availe	EL-CAP-LED CALPOWER ARRAYM able in: 0 & 24 LED	VPA - Vertical Array
	Vhen mounting in soil, ancho ardware must be protected fr T E D S P OPTICS			Spec/Ord ING VOLTAGE	er Example: B31EL-CA INFOR FINISH	P-VPA-SYM/36LED240/RAL-7004-S MATION OPTIONS
MODEL	OPTICS		LED		FINISH	OPTIONS
LIGHTED	VERTICAL POWER ARRAY OPAL ACRYLIC LENS	# of LEDs	COLOR TEMP - CCT	VOLTAGE	STANDARD TEXTURED FINISH	
B31EL-CAP	UERTICAL ARRAY	☐ 36LED	NW (4000K) Standard CW (5000K) WW (3000K) OTHER LED COLORS AVAILABLE CONSULT FACTORY	 120 208 240 277 347 480 	BLACK RAL-9005-T WHITE RAL-9003-T GREY RAL-7004-T DARK BRONZE RAL-8019-T GREEN RAL-6005-T FOR SMOOTH FINISH REPLACE SUFFIX "T" WITH SUFFIX "S" (EXAMPLE: RAL-9500-S) SEE USALTG.COM FOR ADDITIONAL COLORS	INTERNAL HOUSE SIDE SHIELD 90°

B3100 SERIES-LED



Sun Valley Lighting

660 West Avenue O, Palmdale, CA 93551 Phone (661) 233-2000 Fax (661) 233-2001 www.usaltg.com

