## PROJECT NAME:

#### PROJECT TYPE:

# **B3500 SERIES-LED**

# SPECIFICATIONS

# **HOUSING** and RISER

Durable, corrosion resistant cast aluminum (A356 alloy; < 0.2% Cu) base, unlit riser and top cap, minimum .250" wall thickness. Lit riser is extruded, minimum .188" wall thickness. All visible welds are blended, all exposed hardware is stainless steel.

### LED POWER ARRAY

Three-dimensional array consisting of 6 individual LED tubes fastened to a retaining plate equally spaced to provide 360° of even illumination output. Each LED tube consists of a circuit board populated with a multiple of LED's which is fastened to a radial aluminum heat sink. A white polycarbonate lens and end caps protect each LED tube's internal components and provides diffusion to prevent shadowing and striations.

# OPAL LENS (WA)

Opal acrylic lens is located at the recess of the vertical flutes, protects the LED Module and provides uniform, diffuse illumination.

#### LED DRIVER

UL and cUL recognized High Power Factor, Constant Current LED drivers operate on input voltages from 120-277VAC, 50/60hz and is mechanically fastened to a retaining bracket. 347V and 480V options may utilize a step down transformer to the LED driver. Driver. Main power quick disconnect provided. Driver has a minimum 4KV of internal surge protection. Consult factory for other voltages. Dimming and High-Low Driver options available. 10KV & 20KV Surge Protector optional.

### LED EMITTERS

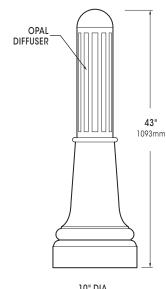
High Output LED's are driven at 350mA for nominal 1 Watt output each. 70CRI Minimum. LED's are available in standard Neutral White (4000K), or optional Cool White (5000K) or Warm White (3000K). Consult Factory for other LED options.

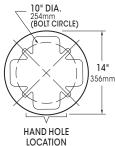
# FINISH

Electrostatically applied TGIC Polyester Powder Coat on substrate prepared with 20 PSI power wash at 140°F. Four step media blast and iron phosphate pretreatment for protection and paint adhesion. 400°F bake for maximum hardness and durability.



PATENT PENDING









2018241

LIGHTING

SUN VALLEY



# **B3500 SERIES-LED**

# **GROUND MOUNTING** LED MODULE 14" 356mm 10" DIA.BOLT CIRCLE 43" 1093mm DIA. ANCHOR BOLT(4) 3/4" X 18" ANCHOR RING 1 (SEE NOTE)\*-AROVE **VPA** - Vertical Array 0. WIRING AND FOOTING BY **B35EL-CAP-LED** OTHERS VERTICAL POWER ARRAY™ Available in: 0 \*When mounting in soil, anchor bolt fasteners and other hardware must be protected from soil by grouting Spec/Order Example: B35EL-CAP-VPA-SYM/24LED480/RAL-8019-T

FO М RDMODEL OPTICS # of LED's COLOR TEMP - CCT FINISH OPTIONS VOLTAGE **OPTICS** LED **FINISH OPTIONS** MODEL LIGHTED VERTICAL POWER ARRAY
OPAL ACRYLIC LENS # of LEDs COLOR STANDARD VOITAGE TEMP - CCT **TEXTURED FINISH** □ BLACK INTERNAL HOUSE SIDE SHIELD ☐ VERTICAL ARRAY ☐ **NW** (4000K) ■ B35EL-CAP ☐ 36LED 120 **RAL-9005-T** □90°..... **HS90** .....VPA-SYM Standard **208** ☐ **CW** (5000K) ☐ WHITE RAL-9003-T 240 ☐ DIMMABLE DRIVER(S) ☐ WW (3000K) (0-10V).....**DIM 277** ☐ GREY OTHER LED COLORS RAL-7004-T AVAILABLE CONSULT FACTORY ☐ HIGH-LOW DIMMING FOR □ 347 HARDWIRED SWITCHING OR □ DARK BRONZE NON-INTEGRATED MOTION **480** RAL-8019-T ☐ 10KV SURGE PROTECTOR.....10SP GREEN RAL-6005-T ☐ 20KV SURGE PROTECTOR (240V & 480V Only) . . . **20SP** FOR SMOOTH FINISH DUPLEX RECEPTACLE . . . DUP REPLACE SUFFIX "T" WITH SUFFIX "S" ☐ GROUND FAULT (EXAMPLE: RAL-9500-S) RECEPTACLE . . . . . . . . . GFI SEE USALTG.COM FOR ADDITIONAL COLORS MAILBOX - SINGLE . . . . MBS ☐ MAILBOX - DOUBLE . . . . MBD ☐ BOLLARD EYE BOLT . . . . **BEB** ☐ BALL CAP.....BAL





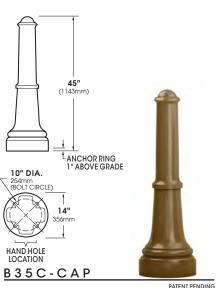
# **B3500 SERIES-LED**

### **HOUSING** and RISER

Durable, corrosion resistant cast aluminum (A356 alloy;< 0.2% Cu) base, riser and top cap, minimum .250" wall thickness. All visible welds are blended, all exposed hardware is stainless steel.

#### **FINISH**

Electrostatically applied Polyester Powder Coat on substrate prepared with 20 PSI power wash at 140°F. Four step media blast and iron pretreatment phosphate protection and paint adhesion. 400°F bake for maximum hardness and durability.

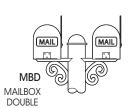






# **ACCESSORIES**





Mailboxes may be mounted post top or side mount.

Mailboxes are of durable, corrosion resistant, cast aluminum (A356 alloy;<.02% copper) and painted to match the decorative bollard.

Mailboxes include nonlocking pull latch and cast flag.

DUP or GFI

DUPLEX OR G.F.I. RECEPTACLE WITH COVER



Specify Duplex or GFCI receptacle to mount in the outlet provision. Standard cover supplied.nd location.

**BEB** BOLLARD **EYE BOLT** 



Eyebolts for barrier chain or cord. Specify eyebolt(s) height and location.

CAP\* DOME CAP \*(STANDARD)



BAL **BALL CAP** 

#### Unlit Example: B35C-CAP/RAL-6005-S DATENT DENDING E R RMATMODEL FINISH **ACCESSORIES FINISH ACCESSORIES MODEL UN-LIGHTED** STANDARD TEXTURED FINISH ☐ BLACK . . . . . . . . . . RAL-9005-T B35E-BAL ☐ MAILBOX - SINGLE . . . . . . . MBS ☐ WHITE . . . . . . . . . . . RAL-9003-T ☐ B35C-CAP ☐ MAILBOX-DOUBLE . . . . . . . MBD ☐ DUPLEX RECEPTACLE . . . . . **DUP** ☐ GREY . . . . . . . . . . RAL-7004-T B35C-BAL ☐ GROUND FAULT ☐ DARK BRONZE . . . . . RAL-8019-T RECEPTACLE . . . . . . . . . . GFI TO CONFIGURE, SHOW MODEL, FINISH AND ANY PERTINENT ACCESSORIES ☐ BALL CAP......BAL ☐ GREEN . . . . . . . . . RAL-6005-T **BOLLARD EYE BOLT** FOR SMOOTH FINISH REPLACE SUFFIX "T" WITH SUFFIX "S" ☐ SINGLE . . . . . . BEB (EXAMPLE: RAL-9500-S) ☐ DOUBLE . . . . . . . . . BEB/2-180 SEE USALTG.COM FOR ADDITIONAL COLORS

