FIXTURE TYPE:

GALAXY7 SERIES-LED

SPECIFICATIONS

HOUSING

Heavy cast low copper aluminum assembly (A356 alloy, <0.2% copper). Minimum wall thickness is .188". Housing provided with six decorative, extruded aluminum arms and gasketed arm center. All exposed hardware is stainless steel. Internal protected hardware is electro-zinc plated.

VLED OPTICAL MODULE

Low copper A356 alloy (<.2% copper) cast aluminum housing. Integrated clear tempered 3/16" glass lens sealed with a continuous silicone gasket protects emitters (LED's) and emitter Reflector-Prism optics, and seals the module from water intrusion and environmental contaminants. LED's are available in standard Neutral White (4000K), or optional Cool White (5000K) or Warm White (3000K). Each emitter is optically controlled by a Reflector-Prism injection molded from H12 acrylic (3 types per module; one from 0° - 50° ; one from 50° - 65° ; one from 65° - 72°). Each Reflector-Prism has indexing pins for aiming and is secured to an optical plate made of matte black anodized aluminum. The optical plate locates every Reflector-Prism over an emitter. Reflector-Prisms are secured to the optical plate with a UV curing adhesive. The Reflector-Prisms are arrayed to produce IES Type II, III, IV, and V-SQ distributions. The entire Optical Module is field rotatable in 90° increments. Both module and drivers are factory wired using water resistant, insulated cord. Lens, module and drivers are field replaceable.

LED EMITTERS

High Output LED's are driven at 350mA for nominal 1 Watt output each or 525mA for nominal 1.5 Watt output each. LED's are available in standard Neutral White (4000K), or optional Cool White (5000K) or Warm White (3000K). Consult Factory for other LED options.

LED DRIVER

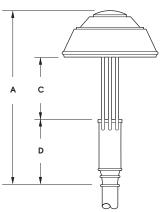
UL and CUL recognized High Power Factor, Constant Current LED drivers operate on input voltages from 120-277VAC, 50/60hz. Consult Factory for 347-480VAC. Driver is mechanically fastened to a retaining bracket. Main power quick disconnect provided. Driver has a minimum 4KV of internal surge protection, 10KV & 20KV Surge Protector optional. Dimming and High-Low Driver options available.

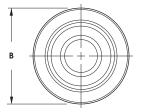
FINISH

Electrostatically applied TGIC Polyester Powder Coat on substrate prepared with 20 PSI power wash at 140°F. Four step iron phosphate pretreatment for protection and paint adhesion. 400°F bake for maximum hardness and durability. Texture finish is standard.



PATENT PENDING





Fitter supplied to fit over 2 7/8" X 3" (73mm X 76mm) tennon.

FIXTURE	Α	В	С	D
GLX7	44" 1118 mm	24" DIA. 610mm	18" 457mm	16" 406mm
GLXM7	36" 914mm	18.5" 470mm	14" 356mm	14" 356mm



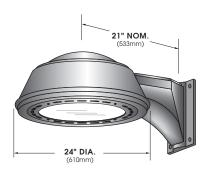


2018334



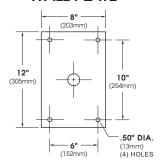
GALAXY7 SERIES - LED

WALL MOUNT



CORROSION RESISTANT CAST ALUMINUM ARM IS SUPPLIED WITH REMOVABLE CAST ALUMINUM TOP CAP FOR EASY ACCESS TO ELECTRICAL COMPONENTS.

WALL PLATE



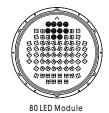
VLED® MODULES





120 LED Module





MAX INPUT WATTAGE

# OF	DRIVE CURRENT				
LED's	350mA	525mA			
120	131W	198W			
100	110W	164W			
80	91W	130W			
64	70W	105W			
18	53W/	70\//			

0	R D E R	<u> </u>	1 G	I N F	O R M	ATI	O N
LUMINAIRE	OPTICS	# of LED's D	DRIVE CURRENT C	OLOR VOLTAGE	MOUNTING	FINISH	OPTIONS
LUMINAIRE	OPTICS		LED		MOUNTING	FINISH	OPTIONS
LUMINAIRE	VLED° IES DISTRIBUTION TYPE	# of LED's	DRIVE CURRENT	COLOR	POST TOP MOUNT	STANDARD TEXTURED FINISH	
☐ GLX7	☐ VLED - II (Type-II)	GLX7	☐ 350mA	NW (4000K) *STANDARD	□ PT	☐ BLACK RAL-9005-T	☐ INTERNAL HOUSE SIDE SHIELDS HS
☐ GLXM7	☐ VLED - III (Type-III)	☐ 100LED	☐ 525mA	☐ CW (5000K) ☐ WW (3000K)	WALL MOUNT	☐ WHITE RAL-9003-T	EXTERNAL HOUSE SIDE SHIELD EHS
	UVLED - IV	□ 80LED		OTHER LED COLORS AVAILABLE CONSULT FACTORY	□ wm	GREY RAL-7004-T	DIMMABLE DRIVER(S) (0-10V)DIM
	ULED - VSQ	GLXM7		VOLTAGE		DARK BRONZE	HIGH-LOW DIMMING FOR HARDWIRED SWITCHING OR NON-INTEGRATED MOTION SENSOR
		□ 80LED		□ 120		GREEN RAL-6005-T	PHOTO CELL + VOLTAGE (EXAMPLE: PC120V) PC+V
		□ 64LED		□ 208 □ 240		1042 0000 1	TWIST LOCK PHOTOCELL RECEPTACLE ONLY TPR
		48LED		□ 277		FOR SMOOTH FINISH REPLACE SUFFIX "T"	☐ 10KV SURGE PROTECTOR10SP
				□ 347	_	WITH SUFFIX "S" (EXAMPLE: RAL-9500)	20KV SURGE PROTECTOR (277V & 480V Only) 20SP
				□ 480		SEE USALTG.COM FOR ADDITIONAL COLORS	(2/7V & 400V OHIY) 203P

80, 64 & 48

LED Module

